



IEVOLI GREY

AHTS IEVOLI GREY - P1130

THE VESSEL IS EQUIPPED AND FITTED FOR THE FOLLOWING CONTINGENCY SERVICES:

- ANCHOR HANDLING
- TOWING
- TRANSPORT PIPES FRESH WATER, DIESEL OIL, BULK CEMENT, LIQUID MUD, STORES, MATERIALS AND EQUIPMENT
- MOVE MEN AND MATERIALS BETWEEN PLATFORMS AND SHORE
- EVACUATE CASUALTIES
- EXTERNAL FIGHTING
- ANTI-POLLUTION CONTROL

MAIN DESCRIPTION

Year Built : October 2013

Vessel built : ABG Shipyard Limited – Mumbai (India)

ype : C★/Offshore Support Vessel - Supply - Anchor

Handling / Fire Fighting ship 1 / Oil Recovery

ship – fp > 60° / Unrestricted Navigation

Classification : RINA + ABS

Additional Notes: ** AUT-UMS / ** DYNAPOS AM/AT R / PMS

INWATERSURVEY / MON-SHAFT / ★ SPS Code

Port of registry : Naples Nr. 552 R.I.

 Flag
 : Italian

 Call Sign
 : IBCM

 MMSI
 : 247325100

 IMO Nr.
 : 9608788

Certificates : RINA C **, ABS, Load Line and Tonnage

Certificates (Suez), SOLAS Certificates, ISPP, IOPP, IAPP, SMC, Marpol Annex I,II,IV,V, Safety

Radio Certificate, ISPS Certificate

MAIN DIMENSIONS

 Design
 :
 P1130 AHTS

 Length o.a.
 :
 72,00 m

 Length b.p.p.
 :
 66,50 m

 Breath
 :
 17,00 m

 Summer draught
 :
 06,35 m

 Gross tonnage
 :
 2995 T

 Net tonnage
 :
 898 T

HEIGHTS from B.L.

 Max
 : 35,00 m

 Wheelhouse Top
 : 22,30 m

 Bridge Deck
 : 19,70 m

 02 Accommodation Deck
 : 16,90 m

 01 Accommodation Deck
 : 14,10 m

 1st Deck
 : 11,30 m

 Main deck
 : 8,50 m

CARGO CAPACITY

Dead weight : 2503,4 t

DECK SPACE / STRENGTH

 Length
 : 36,00 m

 Breath
 : 14,50 m

 Total
 : 520 m² (approx.)

 Max deck load
 : 900 t (approx.)

 Deck strength m²
 : 7,5 t/m²

TANK CAPACITY

Fuel oil : 1235 m³
Drill water : 1229 m³
Fresh Water (Total) : 400 m³
Chain lockers WBT/L.M. : 246m³
Liquid mud (brine) : 466 m³

PIPE LINE CONNECTIONS

Fuel oil : Female 4" kamlock
Potable water : Female 4" Weco / Kamlock

Cement : Kamlock or equal coupling with caps,

female 10 cm

Sewage : Connection to meet MARPOL 73/78
Dirty Oil : Connection to meet MARPOL 73/78
Liquid Mud : Female 5" Weco / Kamlock

Liquid Mud : Female 5" Weco / Kamlock
Drill water : Female 4" Weco / Kamlock

DRY CARGO CAPACITY

4 pressure tanks for : 235 m³

bulk cement/barite

Compressor capacity : 57,5 x m³/h

Work pressure : 6,0 bar

Discharging capacity : 50t/Hr at 50m head x 125m distance
Pipe and manifold : Kamlock or equal coupling with caps

CARGO PUMPS

 Fuel oil
 : 1 x 150m³/Hr at 90m head

 Drill water
 : 1 x 150m³/Hr at 90m head

 Potable water
 : 1 x 150m³/Hr at 90m head

 Brine
 : 1 x 75m³/Hr at 75m head

 Liquid mud
 : 1 x 75m³/Hr at 75m head

 Circulating L. mud
 : 4 x 50m3/Hr at 60m head

ENGINE AND PROPULSION

Main engines : Main Engine Wartsila 12V M26

2 x 4000Kw at 1000 rpm

Gear : 2 Main Gear ZF Propellers : Dia. 4100mm (approx.) Variable pitch in fixed nozzels

Tunnel thruster : - 2 Tunnel Bow Thruster

2 x 900Kw / 1200Bhp
- 1 Tunnel Stern Thruster
1 x 900Kw / 1200Bhp

Steering gear : Wills Ridley Steering

Bollard pull : Continuous bollard pull 137 t

MANOEUVRING

Joystick : Fully Integrated, serviceable from

various wheelhouse positions

AUXILIARIS

Main generator : - Shaft Generators Leroy Somer

2 x 2000Kw

- Diesel Generating sets

2 x 500Kw CAT

Port/emergency : - A/S Emergency Genset

generator 1 x 99Kw

DECK EQUIPMENT

Towing / anchor : - NORCRANE

handling winch 2 x 2940KN 5m/min.

Static Brake capacity 400T Remotely Controlled from bridge

- 1 Towing Drum,

Capacity 1200 m / 90 mm
- 1 Anchor Handling Drum
Wire 1200 m / 90 mm

Wire 1200 m / 90 mm

- 2 Gypsies from 65mm to 100mm cooling Device : 20 t Spooling Device for towing drum

 Spooling Device
 : 20 t Spooling Device

 Capstan
 : 2 x 10T at 25m/min

 Crane
 : 1 x 5T at 15m

 Tugger winch
 : NORCRANE

2 x 10T 32 m/min. : 9 tons 2 drums 2 gipsy

Operated from bridge and locally

Chain stoppers : Fitted

Towing pins : SWL 400T

Operated from bridge and locally

Karm Fork : SWL 400T

Operated from bridge and locally

Stern Roller : Ø2200mm x 5500mm

SWL 500T

NAVIGATION EQUIPMENT

2 x Radar X-band

2 x high resolution color display

2 x GPS: JRC JLR-7800

1 x Navtex

Windlass

1 x Echo Sounder

1 x Speed Log

1 x AIS

3 x Gyro Compasses

1 x Magnetic Compass + 1 spare

1 x Autopilot

1 x Off Course Alarm

DYNAMIC EQUIPMENT

DP System Class II - NAVIS

2 DP Operator Control Workstation (Aft)

2 Signal Processor Unit

1 Independent Backup Joystick Control System

2 Motion Reference Unit

1 HIPAP Trunk

3 Gyrocompass

2 DGPS - Fugro Seastar

2 Wind sensor

2 VRU (vertical reference units)

COMMUNICATION EQUIPMENT

GMDSS Station Area A1 + A2 + A3

- 1 HF SSB JRC

- 1 HF DSC JRC

- 3 VHF JRC portable

- 2 VHF DSC JRC + 2 reapeter station

- 3 Emergency VHF

- 1 Inmarsat C JRC

- 1 EPIRB

- 2 SART

- 1 Broadband 500 data/fax/mail transfer

- 1 Public Address System

- 1 radiotelex

ACCOMODATION

1 man cabines, crew : 2 x 1 = 02 1 man cabines, offers : 8 x 1 = 08 2 man cabines, crew/offers : 14 x 2 = 28 Hospital : 1 x 2 = 02 Total number of bunks : = 40

FIRE FIGHTING

FiFi, class I

The fire fighting system consists of the following main components:

- 2 units seawater pumps each abt. 1500m³/Hr at 16bar

- 2 units water monitors:

1 x foam / water

1 x water at 1200m³/Hr

throw length – capacity full : 160 m throw length – capacity reduced : 45 m

- Water Spray

- Deck Head delivery

RESCUE AND LIFESAVING EQUIPMENT

1 x Fast Rescue Boat

Capacity: 09 persons

Equipped with SOLAS approved davit.

Desk, medicine, poison locker.

6 x Liferafts, capacity 20 persons capacity each one

2 x Search Light remotely controlled from bridge

8 x Lifebuoys provided with strobe lights and lifelines

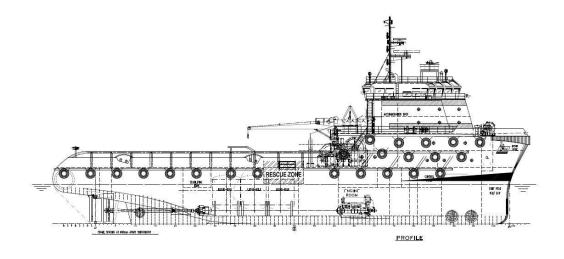
1 x Hospital with treatment bench, racks for stretchers,

This specification is subject to alteration without prior notice

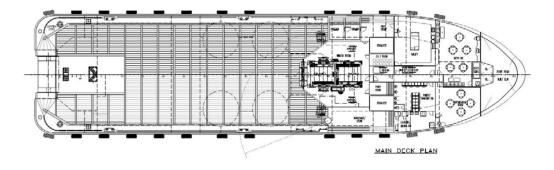


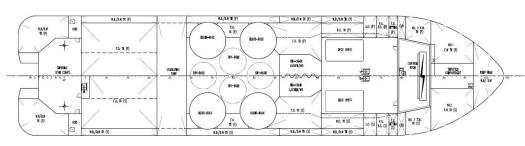
Ievoli Grey - P1130 AHTS

Anchor Handling Tug Supply Vessel



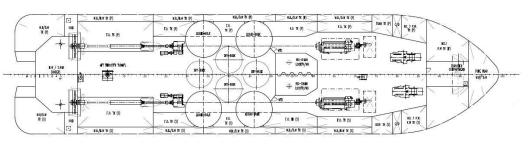
Whilst care has been taken in the preparation of this document, the data and/or information referred to herein are purely indicative and are not contractually binding. They must be checked with reference to the specific operations and are subject to change. No liability is accepted by the owners for any errors which may exist in this document.





TWFFN DFCK PLAN





BILOW TWITH DICK PLAN